# North Carolina Department of Public Safety

# Report on Domestic Violence Related Homicides for Calendar Year 2015 Reporting Requirements and Implementation

#### **Reporting Requirements**

North Carolina General Statute 143B-901 directs all state and local law enforcement agencies to report specific information regarding domestic violence related homicides, to the NC Department of Public Safety. Pursuant to this statute, the NC State Bureau of Investigation has developed the Domestic Violence Related Homicide Report form, in consultation with the NC Council for Women/Domestic Violence Commission, the NC Sheriffs Association, and the NC Association of Chiefs of Police. Each law enforcement agency in North Carolina must complete a report for each domestic violence related homicide, committed within that agency's jurisdiction. The report is to be completed upon the filing of charges, or when charges would have been filed against the offender if other circumstances, (like the death of the offender) had not intervened. Reporting of domestic violence related homicides is an ongoing requirement for all state and local law enforcement agencies. The State Bureau of Investigation collects this information and reports it to the General Assembly, through the Secretary of the Department of Public Safety.

#### NC General Statute 143B-901

# § 143B-901. Reporting system and database on certain domestic-violence-related homicides; reports by law enforcement agencies required; annual report to the General Assembly.

The Department of Public Safety, in consultation with the North Carolina Council for Women/Domestic Violence Commission, the North Carolina Sheriffs' Association, and the North Carolina Association of Chiefs of Police, shall develop a reporting system and database that reflects the number of homicides in the State where the offender and the victim had a personal relationship, as defined by G.S. 50B-1(b). The information in the database shall also include the type of personal relationship that existed between the offender and the victim, whether the victim had obtained an order pursuant to G.S. 50B-3, and whether there was a pending charge for which the offender was on pretrial release pursuant to G.S. 15A-534.1. All State and local law enforcement agencies shall report information to the Department of Public Safety upon making a determination that a homicide meets the reporting system's criteria. The report shall be made in the format adopted by the Department of Public Safety. The Department of Public Safety shall report to the Joint Legislative Oversight Committee on Justice and Public Safety, no later than February 1 of each year, with the data collected for the previous calendar year. (2007-14, s. 2; 2014-100, ss. 17.1(g), (rr).)

# Report on Domestic Violence Related Homicides for Calendar Year 2015

## **Statistics**

There were 99 victims of domestic violence related homicide during calendar year 2015. Reports received for 2015 events also catalogued 93 offenders.

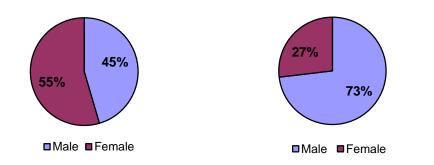
Additional information reported is as follows:

- 54 victims were female
- ♦ 45 victims were male
- 68 offenders were male
- 25 offenders were female
- Six of the 99 victims (6.1%) had previously taken out protective orders when the homicide occurred. Only one of those protective orders was current when the homicide occurred.
- None of the offenders were participating in a pre-trial release program, for a crime of domestic violence, when the homicide occurred.

Information in this report represents data submitted to the SBI by state and local law enforcement agencies as of 23 March 2016. Offender count may differ from the victim count, because single victims may have more than one offender and one offender might have multiple victims.

	Victim Gender				Offender Gender				
Fer	Female		Male		nale	Male			
Ct	% Tot	Ct	% Tot	Ct	% Tot	Ct	% Tot		
54	54.5	45	45.5	25	26.9	68	73.1		

# **Gender Percentages for Reported Data**



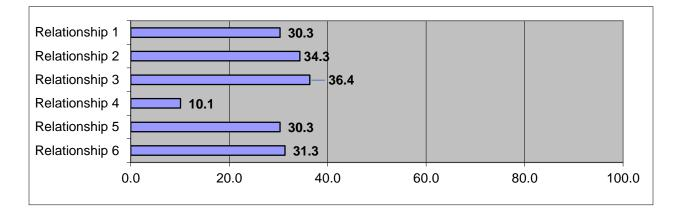
#### Number of Domestic Violence Related Homicides, 2010-2015

Year	2010	2011	2012	2013	2014	2015
<b>DV Homicides</b>	107	106	122	108	119	99

Relationships Between Victim and Offender, as a Percent of Total Reports in 2015

Relationships Defined in G.S. 50B-1(b)

R		R	2	R	3	R	4	R	5	R	6
Count	% Tot										
30	30.3	34	34.3	36	36.4	10	10.1	30	30.3	31	31.3



#### **Relationship 1**

Current or former spouses

#### **Relationship 2**

Persons of opposite sex who live together, or have lived together

#### **Relationship 3**

Related as parents and children, including others acting in loco parentis to a minor child, or as grandparents and grandchildren

#### **Relationship 4**

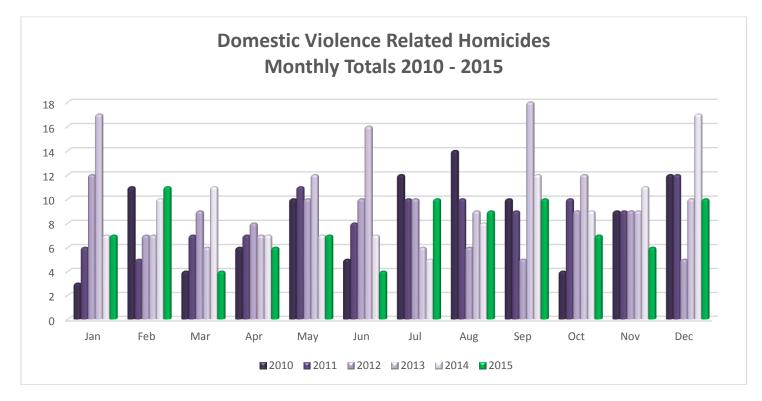
Have a child in common

#### **Relationship 5**

Current or former household members

#### **Relationship 6**

Persons of the opposite sex who are in a dating relationship or have been in a dating relationship. A dating relationship is one wherein the parties are romantically involved over time, and on a continuous basis, during the course of the relationship. A casual acquaintance or ordinary fraternization between persons in a business or social context is not a dating relationship.



	Jan	Feb	Mar	Apr	May	Jun	Jul	Aug	Sep	Oct	Nov	Dec
2010	3	11	4	6	10	5	12	14	10	4	9	12
2011	6	5	7	7	11	8	10	10	9	10	9	12
2012	12	7	9	8	10	10	10	6	5	9	9	5
2013	17	7	6	7	12	16	6	9	18	12	9	10
2014	7	10	11	7	7	7	5	8	12	9	11	17
2015	7	11	4	6	7	4	10	9	10	7	6	10

# Number of Domestic Violence Related Homicides, By County 2010 - 2015

County	2010	2011	2012	2013	2014	2015
Alamance	1	0	0	1	0	0
Alexander	0	1	0	0	2	0
Alleghany	0	0	0	0	1	0
Anson	0	0	0	2	1	0
Ashe	1	0	0	0	1	0
Avery	0	1	0	0	0	0
Beaufort	3	0	0	1	2	0
Bladen	1	0	1	1	1	2
Brunswick	1	1	2	0	1	0
Buncombe	2	5	3	8	2	1
Burke	2	1	2	0	4	2
Cabarrus	1	1	2	1	6	0
Caldwell	0	2	0	3	1	0
Carteret	0	0	0	0	1	0
Caswell	0	0	2	0	0	1
Catawba	2	3	4	1	1	2
Chatham	0	2	0	0	0	1
Cherokee	0	0	2	0	0	1
Cleveland	1	0	2	0	2	0
Columbus	2	1	2	3	0	2
Craven	0	0	1	0	0	2
Cumberland	1	5	4	0	6	2
Currituck	1	2	0	0	1	0
Dare	0	0	1	0	0	0
Davidson	4	0	0	1	3	2
Davie	1	1	1	0	2	0
Duplin	1	1	1	0	0	0
Durham	3	10	4	6	5	11
Edgecombe	1	1	1	0	4	0
Forsyth	3	6	2	3	4	2
Franklin	1	1	0	2	0	2
Gaston	5	4	0	1	2	3
Gates	0	0	0	0	0	0
Graham	0	0	1	0	0	0
Granville	1	1	0	0	2	0
Guilford	4	7	3	11	8	3
Halifax	0	0	0	0	0	0
Harnett	5	1	4	5	0	0
Haywood	2	1	2	0	2	0
Henderson	0	1	4	4	1	0
Hertford	1	0	1	0	0	0

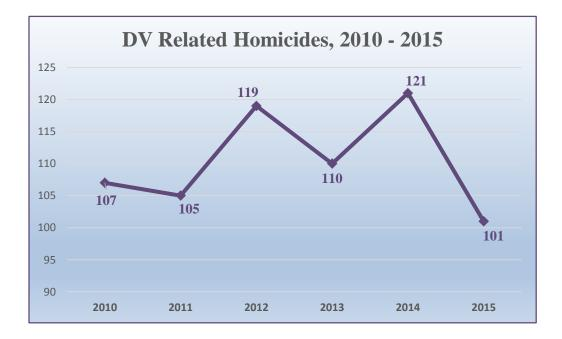
County	2010	2011	2012	2013	2014	2015
Hoke	2	1	1	0	0	0
Iredell	1	1	0	2	1	2
Jackson	0	1	0	0	0	2
Johnston	3	0	0	1	2	1
Lee	1	1	0	2	0	3
Lenoir	0	1	0	2	0	2
Lincoln	0	0	1	1	1	0
Madison	0	0	3	0	0	2
Martin	0	0	0	0	0	0
McDowell	1	0	1	1	2	0
Mecklenburg	12	12	8	7	9	10
Mitchell	0	0	0	0	0	1
Montgomery	0	0	0	0	0	0
Moore	1	1	1	0	0	1
Nash	0	2	2	2	0	0
New Hanover	2	2	3	1	1	3
North	0	1	0	0	0	0
Hampton		2				
Onslow	6	3	2	3	3	4
Orange	0	0	1	0	0	0
Pamlico	0	0	0	0	0	0
Pasquotank	0	0	1	0	0	0
Pender	0	0	1	1	0	0
Person	4	0	0	0	0	1
Pitt	0	1	3	2	1	3
Polk	0	1	0	0	0	l
Randolph	0	l	2	2	1	l
Richmond	0	0	3	0	2	l
Robeson	2	0	5	2	5	3
Rockingham	3	1	1	0	0	0
Rowan	2	l	1	2	2	l
Rutherford	0	4	1	2	0	1
Sampson	0	0	2	1	2	2
Scotland	0	0	4	0	3	0
Stanly	1	0	0	0	0	0
Stokes	0	1	1	1	0	3
Surry	1	0	2	0	1	0
Swain	3	1	0	2	0	0
Transylvania	0	0	0	0	1	2
Union	0	0	2	0	2	0
Vance	0	1	1	1	4	1
Wake	5	4	11	8	8	7

County	2010	2011	2012	2013	2014	2015
Warren	0	0	1	4	1	0
Watauga	1	0	0	0	0	0
Wayne	1	2	0	1	1	1
Wilkes	1	0	0	4	1	2
Wilson	2	1	2	0	1	1
Yadkin	1	0	0	0	0	0
Yancey	0	0	0	1	0	0

# Number of Domestic Violence Related Homicides, By County 2010 - 2015

	2010	2011	2012	2013	2014	<b>2015</b> <sup>1</sup>
TOTALS	107	105	119	110	121	101

<sup>1</sup> 99 domestic violence incidents were reported through during calendar year 2015. During 2015, there were two incidents with one victim and more than one offender. Those incidents were repeated in the data, once for each offender. So the total number of records is 101 cases, even though only 99 victims were reported.



# APPENDIX

DOMESTIC VIOLENCE RELATED HOMICIDE REPORT FORM	9
2015 HATE CRIME / DOMESTIC VIOLENCE / DEADLY FORCE FORM	10

### **Domestic Violence Related Homicide Report**

#### INSTRUCTIONS

Pursuant to NC Gen. Stat. § 143B-901, complete this form for homicides in your jurisdiction where there is a personal relationship as defined in NC Gen. Stat. § 50B-1(b) between the victim and the offender. This form should be completed upon the filing of charges, or when charges would have been filed against the offender but for other circumstances (i.e. the offender is now deceased). Complete one form for each qualifying homicide. You may file directly by emailing the form to <u>DVhomicidereport@ncdoi.gov</u>. If you are unable to submit electronically, fax to (919) 431-1638. If you have any questions regarding this form, contact SBI Crime Reporting (919) 582-8680.

Keporting Agency			Agency OKI
OCA.	Agency Contact Name	1	Agency Contact Phone
Date of Arrest:	Date of Off	ense:	

#### RELATIONSHIP BETWEEN VICTIM AND OFFENDER

Victim's Relationship to Offender Please check all that apply. Example: The victim and the offender are \_\_\_\_\_\_.

- Current or former spouses
- Persons of opposite sex who live together or have lived together
- \_\_\_\_ Related as parents and children, including others acting in loco parentis to a minor child, or as grandparents and grandchildren
- Have a child in common
- Current or former household members

Persons of the opposite sex who are in a dating relationship or have been in a dating relationship. A dating relationship is one wherein the parties are romantically									
<ul> <li>involved over time and on a continuous basis during the course of the relationship. A casual acquaintance or ordinary fraternization between persons in a business</li> </ul>									
	or social con	text is not a dating rela	tionship.						
				*					

Gender of the Victim:	MALE FEMALE	* Complete one report PER VICTIM	
Gender of the Offender:	MALE (l/ multiple, enter #)	FEMALE (If multiple, enter #)	

PROTECTIVE ORDER						
otective Order been issued pursuant to G.S. § 50B-3 to the victim against the offender ?						
YESNO						
f yes, was it current?						
YESNO						
Were firearms ordered surrendered pursuant to the protective order (G.S. § 50B-3.1)?						
YESNO						
OTTENDED DIFORMATION						

#### OFFENDER INFORMATION

Was the Offender on pretrial release pursuant to G.S. § 15A-534.1 for a crime of domestic violence?

\_\_\_\_YES \_\_\_\_NO

If yes, for what charge? (Please list statute number and short title)

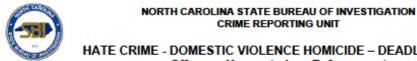
Was the victim of the homicide also the victim of the prior crime for which the offender was on pretrial release? YES NO

Signature of Person Completing Report

Title

SBI - ### Pending

North Carolina State Bureau of Investigation



HATE CRIME - DOMESTIC VIOLENCE HOMICIDE - DEADLY FORCE Offenses Known to Law Enforcement

#### 2015 Summary Report

This report, as required by the Federal Hate Crime Statistics Act of 1990 and North Carolina General Statute § 143B-902, is to be completed once a year and forwarded to the State Bureau of Investigation's Crime Reporting Unit by January 22nd. This report is to indicate the total number of hate crimes, domestic violence homicides and deaths as a result of deadly force that occurred in your jurisdiction during the year.

#### INSTRUCTIONS

- ► Report the number of hate crimes and domestic-violence-related homicides reported to your agency for EACH MONTH.
- Report the number of deaths resulting from the use of deadly force by a law enforcement officer in your agency during the course and scope of their official duties.
- If there are no incidents in any month, you must report "0" for that month for each type incident. Do not leave any month blank.
- If you have any hate crimes or domestic-violence-related homicides and have not already reported these, you must submit a corresponding Hate Crime Incident Report or Domestic-Violence-Related Homicide Report along with this form.
- If no incidents occurred, submit only this COMPLETED Summary Report to:

	Submit to: Fax:	P.O. Box 29500 Raleigh, NC 27626 (919) 431-1638	vestigation Crime Reporting Unit Email: SBCrimeReport@ncsbi.gov	
Agency Name:			ORI:	

	REMEMBE Month	2015 Number of Hate Crimes	2015 Number of DV Homicides	2015 Number of		Month	2015 Number of Hate Crimes	2015	2015 Number of
	January				] [	July			
Ī	February				1	August			
ſ	March					September			
Ī	April					October			
ſ	May				] [	November			
ſ	June				11	December			
					Contact Phone Number				

SBI-127 12/15